

Compact High-Speed Modular





Achieves outstanding cost efficiency and defect-free production

Offers the high speed of 52,000 CPH, and multiple capabilities to handle components from 0201 to 100 x 55 mm



Packed with the technology of the YRM series' high-end systems. "Just right" small, multi-purpose high-speed mounter

Compact High-Speed Modular

YRM10

Outstanding cost performance

Achieves high-quality production

Easy-to-use, multi-purpose operation Value-added production with mounting capability,
typically not achievable within the economy price range

Toward defect-free production with high mounting accuracy and a wide range of functions

Simple, single-head operation bringing great usability





Feature

Outstanding cost efficiency

Supports diverse PCBs with one head, achieving great productivity

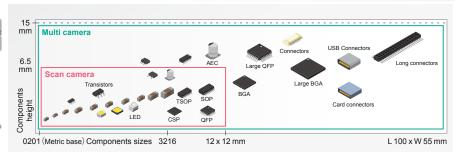
Features YR series' high-speed multi-purpose inline head. Supports a wide range of components from super miniature chips to large 100 x 55 mm components without head replacement. Also realizes the high speed of 52,000 CPH, demonstrating great productivity with just one head.

High-speed multi-purpose in-line head

Achieves high-speed mounting of 52,000 CPH (under our optimized conditions).

Also secures an accuracy of $\pm 35 \, \mu m$ (Cpk ≥ 1.0).



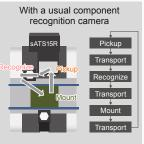


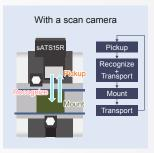
Scan camera

The head side features a component-recognition camera to identify components during transportation.

Shortest-route transportation from pickup to mounting, improving productivity.









Feature 7

High-quality production

Detects posture anomalies of components before mounting

The side-view function detects pickup status and component presence with no time loss, for defect-free production.









Prevents defects from bended leads

Coplanarity checker detects IC's bended lead before mounting, preventing defects.



Multi camera with coplanarity checker



Accurately detects BGA ball missing

Side lighting meticulously detects missing BGA balls that cannot be detected with lighting from underneath.







Achieves steady pickup and mounting

The head can change speed momentarily during pickup and mounting to maintain production and steady quality.



Feature

3

Great usability

Slim and light feeder improves operability

Compact feeder weighing under 1 kg, operable with one hand for better work efficiency.






a ace ha aventiad "anyt

Components can be supplied "anytime" with "no specific skills"

Remaining components monitor and Auto Loading Feeder are combined to supply components efficiently at any chosen timing, optimizing operators' component-supply work.







Efficiently supplies tray components

YRM10 can feature the space-saving, cost-effective 15-magazine tray component feeder sATS15R.





Nozzle is automatically replaced, requiring no changeovers

The nozzle is automatically replaced according to the mounting PCB. The nozzle holder can be detached with just one touch, providing ease of maintenance and changeovers.







Easy maintenance

Nozzle is automatically cleaned and its condition is checked

Blow station automatically cleans air channel. Nozzle buffing spring and exterior are automatically checked to see if there are any abnormalities. Enables production under consistently good equipment conditions.


Nozzle health check







Functionality inspection Nozzle's buffing spring is checked



Automatic cleaning
Factors that cause defects are
detected and eliminated in advance

Automatically identifies the cause of pickup errors and instructs improvements

Dashboard performs automatic analysis of what caused pickup errors. It suggests replacing problematic feeders and checking the nozzle to support maintenance and improvement for operators.









1 STOP SMART SOLUTION

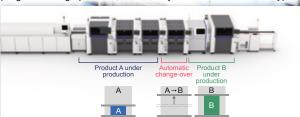
The target mounter will be automatically stopped if a defect is detected.

The mounter and AOI will be linked and the mounter in question will be instantly stopped if a defect is detected. Defect images are sent to mobile devices so that OK/NG decisions can be made remotely. Prevents continuous stream of defects, and quickly identifies the cause of defects.



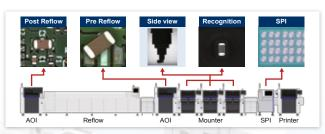
Seamless automatic switching of production types for efficient multi-production.

Automatic change-over function automatically switches production program during operation, to be ready to build the next PCB type.



All recognition images are automatically saved to identify the causes of defects.

Images of all components during pickup and mounting will be taken and automatically saved, significantly reducing the time taken to analyze the cause of defects.







SEMI SMT-ELS Capable

Compatible with SEMI SMT-ELS Communication Standards (option).

Achieves seamless connection for, for example, Auto Program Change-Over, with other companies' machines.

Specifications Note: Specifications and appearance are subject to change without prior notice.

Model	YRM10
Applicable PCB	L 50 x W 50mm to L 510 x W 460mm ^{Note 1}
Applicable components	0201 mm to L 100 x W 55 mm, H 15 mm or less
Mounting capabilityNote 2	52,000 CPH
Mounting accuracyNote 2	$\pm 0.035 \text{mm Cpk} \ge 1.0$
Number of	Reel components: max. 96 types (conversion for 8 mm tape feeder)
component types	Tray components: 15 types (when equipped with sATS15R)
Power supply	3-Phase AC 200/208/220/240/380/400/416 V ± 10 % 50/60 Hz
Air supply source	Over 0.45 MPa, clean and dry state
External dimension	L 1,254 x W 1,440 x H 1,445 mm
Weight	Approx. 1,230 kg (main unit only)

Note 1: Optionally able to support lengths up to 950 mm

Note 2 : Under our optimized conditions

Yamaha Motor Europe N.V. Niederlassung Deutschland, Geschäftsbereich Robotik German Branch Office, Robotics Business Hansemannstrasse 12 · 41468 Neuss · Germany Tel: +49-2131-2013520 ymerobotics.info@yamaha-motor.de www.yamaha-motor-robotics.eu

The models shown in the photographs in this catalog may differ slightly from the standard specifications. Specifications and appearance are subject to change without prior notice

Yamaha Motor Co. Ltd., Head office Robotics Operation 127 Toyooka, Kita-ku, Hamamatsu, Shizuoka 433-8103, Japan, Tel: 81-53-525-7061

Yamaha Motor IM (Suzhou) Co. Ltd. #8 Building No.17 East Suhong Road, Suzhou Industrial Park, China 215026, Tel: 86-512-6831-7091 Yamaha Motor IM (Suzhou) Co. Ltd., Shenzhen Branch, 1/F, Bd. 1, Yesun Intelligent Community, Guanguang Rd. 1301-70, Guanlan St, Longhua District Shenzhen, Guangdong, P.R.C. China, Tel: 86-755-2393-9910 Yamaha Motor Corporation, U.S.A., IM Division (USA office) 3065 Chastain Meadows Parkway Marietta, GA 30066, Tel: 1-770-420-5825

Thai Yamaha Motor Co. Ltd. (Thailand Office), 64 Moo1, Debaratana Rd., Km 21, Tambol Srisa Jorrake Yai,

Amphur Bangsaothong, Samutprakarn 10570, Thailand, Tel: 66-96-779-7680 Yamaha Motor Parts Manufacturing Vietnam Co. Ltd. (Vietnam Office)

Lot G1-G2, Thang Long Industrial Park, Vong La Com, Dong Anh Dist, Hanoi, Vietnam, Tel: 84-24-3951-6456